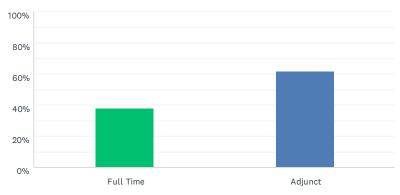
Q1 Faculty type:

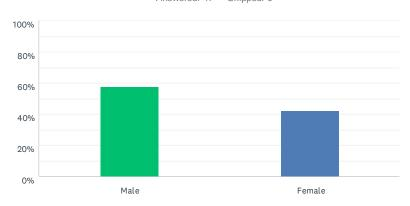
Answered: 47 Skipped: 0



ANSWER CHOICES	RESPONSES	
Full Time	38.30%	18
Adjunct	61.70%	29
TOTAL		47

Q2 Are you male or female?

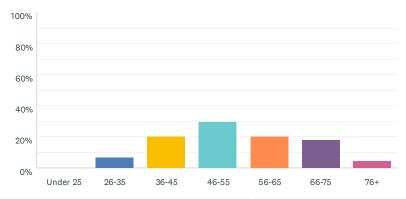
Answered: 47 Skipped: 0



ANSWER CHOICES	RESPONSES	
Male	57.45%	27
Female	42.55%	20
TOTAL		47

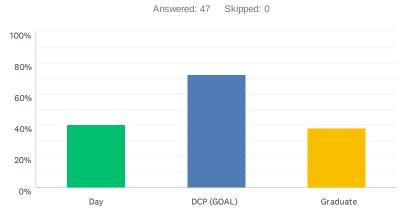
Q3 Age (optional):

Answered: 44 Skipped: 3



ANSWER CHOICES	RESPONSES	
Under 25	0.00%	0
26-35	6.82%	3
36-45	20.45%	9
46-55	29.55%	13
56-65	20.45%	9
66-75	18.18%	8
76+	4.55%	2
TOTAL		44

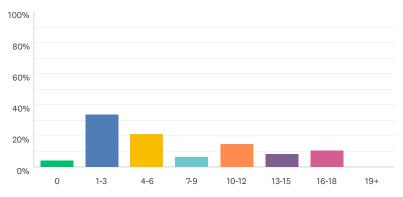
Q4 Have you taught in any of the following programs DURING THIS CURRENT YEAR (mark all that apply):



ANSWER CHOICES	RESPONSES	
Day	40.43%	19
DCP (GOAL)	72.34%	34
Graduate	38.30%	18
Total Respondents: 47		

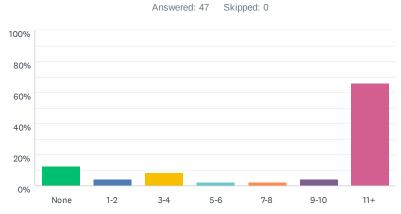
Q5 Your current teaching load (in credit hours) FOR THIS TERM :

Answered: 47 Skipped: 0



ANSWER CHOICES	RESPONSES	
0	4.26%	2
1-3	34.04%	16
4-6	21.28%	10
7-9	6.38%	3
10-12	14.89%	7
13-15	8.51%	4
16-18	10.64%	5
19+	0.00%	0
TOTAL		47

Q6 Approximately how many ONLINE classes have you taught in your academic life:



ANSWER CHOICES	RESPONSES	
None	12.77%	6
1-2	4.26%	2
3-4	8.51%	4
5-6	2.13%	1
7-8	2.13%	1
9-10	4.26%	2
11+	65.96%	31
TOTAL		47

Q7 Are you currently working as a

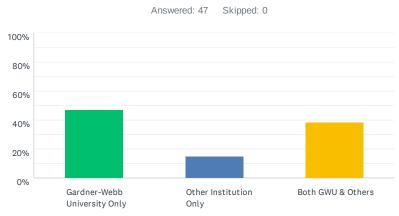
Answered: 29 Skipped: 18



ANSWER CHOICES	RESPONSI	ES
Full Time staff at GWU and as an adjunct teacher too	10.34%	3
Full Time employee at another Institution, Company or Self-employed, and PT adjunct at GWU	51.72%	15
Part Time adjunct at GWU in addition to a PT job as self-employed or other organization(s)	27.59%	8
Part Time adjunct only at GWU (No other organization or company)	6.90%	2
Other (please specify)	3.45%	1
TOTAL		29

#	OTHER (PLEASE SPECIFY)	DATE
1	unemployed	10/31/2016 9:56 AM

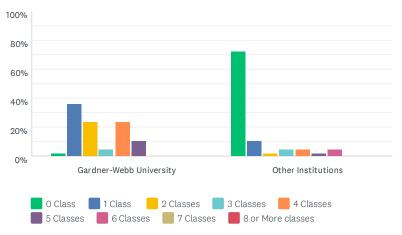
Q8 Have you taught online classes at:



ANSWER CHOICES	RESPONSES	
Gardner-Webb University Only	46.81%	22
Other Institution Only	14.89%	7
Both GWU & Others	38.30%	18
TOTAL		47

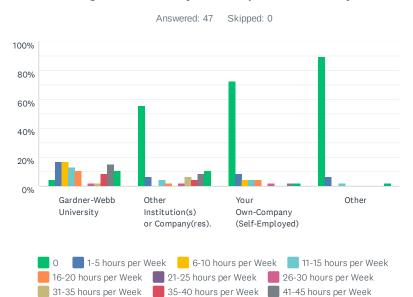
Q9 On average, how many classes do you usually teach per semester at:

Answered: 47 Skipped: 0



	0 CLASS	1 CLASS	2 CLASSES	3 CLASSES	4 CLASSES	5 CLASSES	6 CLASSES	7 CLASSES	8 OR MORE CLASSES	TOTAL
Gardner- Webb University	2.13%	36.17% 17	23.40% 11	4.26% 2	23.40% 11	10.64% 5	0.00%	0.00%	0.00%	47
Other Institutions	72.34% 34	10.64% 5	2.13%	4.26% 2	4.26%	2.13%	4.26% 2	0.00%	0.00%	47

Q10 On average, how many hours per week do you work at:

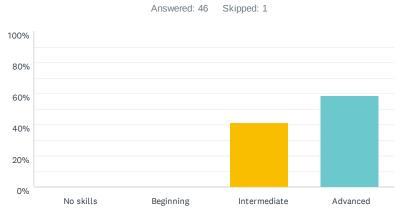


46 or more hours per Week

	0	1-5 HOURS PER WEEK	6-10 HOURS PER WEEK	11-15 HOURS PER WEEK	16-20 HOURS PER WEEK	21-25 HOURS PER WEEK	26-30 HOURS PER WEEK	31-35 HOURS PER WEEK	35-40 HOURS PER WEEK	41-45 HOURS PER WEEK	46 OR MORE HOURS PER WEEK	TOTAL	V
Gardner-Webb University	4.26% 2	17.02% 8	17.02% 8	12.77% 6	10.64% 5	0.00%	2.13% 1	2.13% 1	8.51% 4	14.89% 7	10.64% 5	47	
Other Institution(s) or Company(res).	55.32% 26	6.38%	0.00%	4.26%	2.13%	0.00%	2.13%	6.38%	4.26%	8.51% 4	10.64%	47	
Your Own- Company (Self- Employed)	72.34% 34	8.51% 4	4.26%	4.26%	4.26%	0.00%	2.13%	0.00%	0.00%	2.13%	2.13%	47	
Other	89.36% 42	6.38% 3	0.00%	2.13%	0.00%	0.00%	0.00%	0.00%	0.00%	0.00%	2.13%	47	

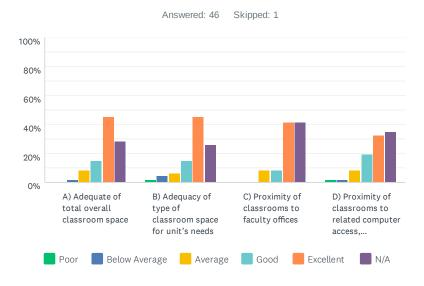
#	OTHER (PLEASE SPECIFY)	DATE
1	NONE	9/24/2016 11:16 AM
2	None	9/24/2016 8:42 AM
3	Consulting	9/23/2016 8:24 AM

Q11 Your computer skills Level is:



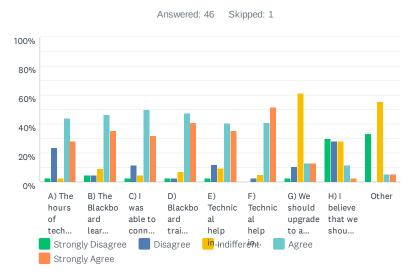
ANSWER CHOICES	RESPONSES	
No skills	0.00%	0
Beginning	0.00%	0
Intermediate	41.30%	19
Advanced	58.70%	27
TOTAL		46

Q12 Please indicate your level of satisfaction for each following statements by rating them on a scale of $1-5\,$



	POOR	BELOW AVERAGE	AVERAGE	GOOD	EXCELLENT	N/A	TOTAL	WEIGHTED AVERAGE
A) Adequate of total overall classroom space	0.00%	2.17%	8.70% 4	15.22% 7	45.65% 21	28.26% 13	46	4.45
B) Adequacy of type of classroom space for unit's needs	2.17%	4.35% 2	6.52%	15.22% 7	45.65% 21	26.09% 12	46	4.32
C) Proximity of classrooms to faculty offices	0.00%	0.00%	8.70% 4	8.70% 4	41.30% 19	41.30% 19	46	4.56
D) Proximity of classrooms to related computer access, audiovisual services, library, etc.	2.17%	2.17%	8.70% 4	19.57% 9	32.61% 15	34.78% 16	46	4.20

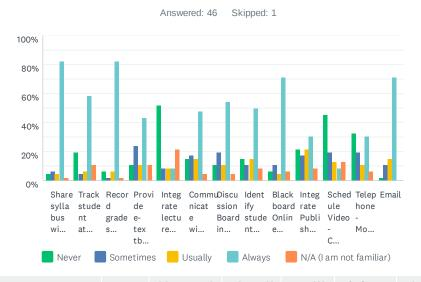
Q13 Please indicate your level of satisfaction for each following statements by rating them on a scale of $1-5\,$



	STRONGLY DISAGREE	DISAGREE	INDIFFERENT	AGREE	STRONGLY AGREE	TOTAL	WEIGHTED AVERAGE
A) The hours of technical support provided by Technology Services (8 a.m.–5 p.m., M–F) meet my needs.	2.33%	23.26%	2.33%	44.19% 19	27.91% 12	43	3.72
B) The Blackboard learning platform was easy to use.	4.44% 2	4.44% 2	8.89% 4	46.67% 21	35.56% 16	45	4.04
C) I was able to connect to my Blackboard course consistently at will.	2.27% 1	11.36% 5	4.55% 2	50.00%	31.82% 14	44	3.98
D) Blackboard training was available when needed.	2.27%	2.27%	6.82%	47.73% 21	40.91% 18	44	4.23
E) Technical help in using Blackboard was available from Technology Services when needed.	2.38%	11.90% 5	9.52% 4	40.48% 17	35.71% 15	42	3.95
F) Technical help in using Blackboard was available from colleagues when requested.	0.00%	2.56% 1	5.13% 2	41.03% 16	51.28% 20	39	4.41
G) We should upgrade to a newer version of Blackboard	2.56%	10.26% 4	61.54% 24	12.82% 5	12.82% 5	39	3.23
H) I believe that we should consider testing a system different than Blackboard	30.23% 13	27.91% 12	27.91% 12	11.63% 5	2.33%	43	2.28
Other	33.33% 6	0.00%	55.56% 10	5.56% 1	5.56% 1	18	2.50

#	PLEASE, SPECIFY A DIFFERENT LM SYSTEM	DATE
1	Haiku - I used it at UNC Chapel HIII	10/25/2016 3:31 PM
2	Microsoft	10/4/2016 6:49 PM
3	Moodle, Canvas	10/3/2016 8:03 PM

Q14 Please, indicate the frequency with which you use the following Blackboard LMS Features or technology:



Track student attendance using Blackboard 19.57% 4.35% 6.52% 58.70% 10.87% Blackboard 9 2 3 27 5 46 2. Record grades (MyGrades) using Blackboard 6.52% 2.17% 6.52% 82.61% 2.17% Blackboard 3 1 3 38 1 46 2. Provide e-textbooks and related materials in Blackboard 10.87% 23.91% 10.87% 43.48% 10.87% materials in Blackboard 10.87% 23.91% 10.87% 43.48% 10.87% 1 Integrate lecture capture (Kaltura) in Blackboard 52.17% 8.70% 8.70% 21.74% 8 10.87% 21.74% 10.46 0. Communicate with students using Blackboard 15.22% 17.39% 15.22% 47.83% 4.35% 2 Discussion Board in Blackboard 10.87% 19.57% 10.87% 54.35% 4.35% 2 Identify students at Risk Using Blackboard 7 5 7 23 4		NEVER	SOMETIMES	USUALLY	ALWAYS	N/A (I AM NOT FAMILIAR)	TOTAL	WEIGHTED AVERAGE
Blackboard 9 2 3 27 5 46 2							46	2.69
Blackboard 3							46	2.17
materials in Blackboard 5 11 5 20 5 46 1.5 Integrate lecture capture (Kaltura) in Blackboard 52.17% 8.70% 8.70% 8.70% 21.74% 10 46 0.1 Communicate with students using Blackboard Messages 15.22% 17.39% 15.22% 47.83% 4.35% 2 46 2.1 Discussion Board in Blackboard 10.87% 19.57% 10.87% 54.35% 4.35% 2 46 2.1 Identify students at Risk Using Blackboard 15.22% 10.87% 15.22% 50.00% 8.70% 8.70% 2.3 4 46 2.3 Blackboard Online Testing 6.52% 10.87% 4.35% 71.74% 6.52% 2.3 4 46 2.3 Integrate Publishers Learning Materials (Connect, Mindtap, Mylabs, etc). 10 8 10 14 4 46 1.4 Schedule Video-Conference Meetings with students using (Skype, FaceTime, Zoom, etc). 9 6 4 6 46 0.3							46	2.69
Blackboard 24 4 4 4 4 10 46 0.0 Communicate with students using Blackboard Messages 15.22% 17.39% 15.22% 47.83% 4.35% 2 2 46 2.0 Discussion Board in Blackboard 10.87% 19.57% 10.87% 54.35% 4.35% 4.35% 2 46 2.0 Identify students at Risk Using Blackboard 15.22% 10.87% 15.22% 50.00% 8.70% 8.70% 8.70% 8.70% 4.35% 71.74% 6.52% 4.6 2.0 8.70% 8.70% 8.70% 8.70% 8.70% 8.70% 8.70% 8.70% 8.70% 8.70% 9.70% </td <td></td> <td></td> <td></td> <td></td> <td></td> <td></td> <td>46</td> <td>1.98</td>							46	1.98
Blackboard Messages 7 8 7 22 2 46 2.0 Discussion Board in Blackboard 10.87% 19.57% 10.87% 54.35% 4.35% 4.35% 2 46 2.0 Identify students at Risk Using Blackboard 15.22% 10.87% 15.22% 50.00% 8.70% 8.70% 8.70% 8.70% 8.70% 8.70% 8.70% 8.70% 8.70% 8.70% 8.70% 8.70% 8.70% 8.70% 8.70% 8.70% 9.							46	0.67
Identify students at Risk Using 15.22% 10.87% 15.22% 50.00% 8.70% 8.70% 8.70% 8.70% 15.22% 10.87% 15.22% 50.00% 8.70% 10.87%							46	2.00
Blackboard 7 5 7 23 4 46 2.3 Blackboard Online Testing 6.52% 10.87% 4.35% 71.74% 6.52% 3 46 2.3 Integrate Publishers Learning Materials (Connect, Mindtap, Mylabs, etc). 21.74% 17.39% 21.74% 30.43% 8.70% 8.70% 1.0 46 1.0<	Discussion Board in Blackboard						46	2.14
3 5 2 33 3 46 2.5							46	2.10
(Connect, Mindtap, Mylabs, etc). 10 8 10 14 4 46 1.0 Schedule Video-Conference Meetings with students using (Skype, FaceTime, Zoom, etc). 45.65% 19.57% 13.04% 8.70% 13.04% 46 0.3 Telephone - Mobile calls 32.61% 19.57% 10.87% 30.43% 6.52% 46 1.4 Email 2.17% 10.87% 15.22% 71.74% 0.00% 1.4	Blackboard Online Testing						46	2.51
with students using (Skype, FaceTime, Zoom, etc). 21 9 6 4 6 46 0.4 Telephone - Mobile calls 32.61% 19.57% 10.87% 5 14 30.43% 6.52% 3 46 1.4 Email 2.17% 10.87% 15.22% 71.74% 0.00%							46	1.67
15 9 5 14 3 46 1.4 Email 2.17% 10.87% 15.22% 71.74% 0.00% 3 46 1.4 4 46 1.4 46 <td>with students using (Skype, FaceTime,</td> <td></td> <td></td> <td></td> <td></td> <td></td> <td>46</td> <td>0.82</td>	with students using (Skype, FaceTime,						46	0.82
	Telephone - Mobile calls						46	1.42
1 5 / 33 0 46 2.5	Email	2.17%	10.87% 5	15.22% 7	71.74% 33	0.00%	46	2.57

#	COMMENT:	DATE
1	Microsoft products work well for me	10/4/2016 6:49 PM

Q15 Please, indicate the level of interest you have in learning the following Blackboard LMS Features or other technology:



	NOT AT ALL INTERESTED - I FEEL IS NOT IMPORTANT	NOT VERY INTERESTED - I FEEL IT COULD BE IMPORTANT	SOMEWHAT INTERESTED - I WOULD LIKE TO LEARN MORE	VERY INTERESTED - I WILL DEFINITELY USE IT.	IT IS VERY IMPORTANT, I ALREADY USE IT.	TOTAL	WEIGHT AVERAC
Share syllabus with students using Blackboard	4.35%	2.17%	4.35%	21.74% 10	67.39% 31	46	3
Track student attendance using Blackboard	8.70% 4	2.17%	17.39% 8	26.09% 12	45.65% 21	46	2
Record grades (MyGrades) using Blackboard	6.52%	2.17%	0.00%	26.09% 12	65.22% 30	46	3
Provide e- textbooks and related materials in Blackboard	4.35%	10.87% 5	15.22% 7	28.26%	41.30% 19	46	2
Integrate lecture capture (Kaltura) in Blackboard	6.52% 3	13.04% 6	36.96% 17	28.26% 13	15.22% 7	46	2
Communicate with students using Blackboard Messages	10.87% 5	4.35% 2	13.04% 6	19.57% 9	52.17% 24	46	2
Discussion Board in Blackboard	10.87% 5	4.35% 2	10.87% 5	21.74% 10	52.17% 24	46	:
Identify students at Risk Using Blackboard	8.70% 4	2.17%	21.74% 10	19.57% 9	47.83% 22	46	2
Blackboard Online Testing	4.35% 2	2.17%	8.70% 4	21.74% 10	63.04% 29	46	:
Integrate Publishers Learning Materials (Connect, Mindtap, Mylabs, etc).	6.52%	6.52%	21.74%	19.57% 9	45.65% 21	46	2
Schedule Video- Conference Meetings with students using (Skype, FaceTime, Zoom, etc).	10.87% 5	17.39% 8	21.74%	28.26% 13	21.74%	46	2
Telephone - Mobile calls	17.39% 8	10.87% 5	19.57% 9	17.39% 8	34.78% 16	46	2
Email	6.52%	0.00%	10.87% 5	19.57% 9	63.04% 29	46	:

#	COMMENT:	DATE
1	Some of my not interested should probably be N/A since some of them apply more to an online class than to the seated classes I teach.	9/24/2016 10:09 AM

Q16 Please write any comments that you think will help the department in improving the Educational Space and Resources:

Answered: 17 Skipped: 30

#	RESPONSES	DATE
1	I think that Blackboard is a very useful tool and I am exploring ways to better integrate into my class.	10/30/2016 8:50 AM
2	none	10/25/2016 3:32 PM
3	Business uses Microsoft products. So I would prefer to use products like WORD, Excell, Power Point and Publisher. Have no interest in on-line teaching.	10/4/2016 6:51 PM
4	I would just ask for small things such as dry-erase markers and erasers in each room in place and also have the cable where all you have to do is connect the cable to your laptop if you want to use that in the classroom instead of the desktop computer.	10/3/2016 8:04 PM
5	I think the availability of Zoom was a good move.	9/30/2016 4:15 PM
6	I have always had the resources that we need.	9/30/2016 7:45 AM
7	Use faculty retreat for updating the faculty with new technology.	9/29/2016 10:25 PM
8	It would be helpful to have someone to call when technology fails during a DCP seated class that starts at 6PM. The help desk closes at 5PM and I am not able to get assistance or I do not know where to get assistance.	9/27/2016 3:55 PM
9	I believe more professional development is needed for adjuncts especially in regards to using different features in Blackboard.	9/26/2016 9:41 AM
10	I am very satisfied with the education space and resources available via Gardner-Webb University!	9/25/2016 3:27 PM
11	provide plug-ins in all class rooms so students can use their own computers in class rooms that have no computers.	9/24/2016 3:44 PM
12	We need more class rooms with computer access or at least class rooms with plugins for lap top computers.	9/24/2016 11:26 AM
13	The FHEC is a wonderful facility.	9/24/2016 10:09 AM
14	Blackboard performance needs to be increased. System is extremely slow compared to other sites.	9/23/2016 7:10 PM
15	Sometimes desktop computers in classroom are working very slowly. We need to change old versions of desktops.	9/23/2016 9:26 AM
16	None	9/23/2016 8:27 AM
17	We need to turn out classrooms to become computer friendly by installing power adapter on every desk.	9/23/2016 4:40 AM